

SUNON

SPECIFICATION FOR APPROVAL

CUSTOMER :

DESCRIPTION : AXIAL AC FAN

DIMENSIONS : 120X120X38 mm

MODEL : SF1212AD

P/N: SL.GN

SUNON SPEC. NO. : A12003740G-00

CUSTOMER

APPROVAL NO.

APPROVED BY

CUSTOMER (AUTHORIZED)

DRAWN L						SPEC.NO	A12003740G-00
			Angela	APPROVED		ISSUE DATE	05.10.2005
	Lucia CHECKED	CHECKED				EDITION	7
					REVISION DATE	05.30.2022	
					E.SPEC	EA12126	

建準電機工業股份有限公司

SUNONWEALTH ELECTRIC MACHINE INDUSTRY CO., LTD.

NO. 30, LN. 296, XINYA RD., QIANZHEN DIST., TEL:886-7-8135888

KAOHSIUNG CITY 80673, TAIWAN (R.O.C) FAX:886-7-8230505/8230606/8231010

URL:http://www.sunon.com E-mail: sunon@email.sunon.com.tw



AXIAL AC FAN

MODEL: SF1212AD

P/N : SL.GN

CHARACTERISTICS

1. Motor Design : Reliable Shaded-Pole Motor Construction.

2. Insulation Resistance : 500Megohms minimum at 500 VDC.

3. Dielectric Strength : 1800 VAC for one second.

4. Motor Protection : Impedance protected.

5. Noise Level : Measured in a semi-anechoic chamber

With background noise level below 15

dB(A). The fan is running in free air with

Microphone at a distance of one meter

From the fan intake.

6. Air Performance : Measured by a double chamber. The value

Are recorded when the fan speed is stabilized

at rated voltage.

7. Tolerances : ±15% on rated power and current.

建準電機工業股份有限公司	SPEC. NO.	A12003740G-00	REVISION DATE	05.30.2022
SUNONWEALTH ELECTRIC	ISSUE DATE	05.10.2005	EDITION	7
MACHINE INDUSTRY CO., LTD.	P A G E	2 OF 9		



SPECIFICATIONS

MODEL: SF1212AD

P/N : SL.GN

1-1. Rated Voltage : 115 VAC 50/60 HZ 220-240 VAC 50/60 HZ

1-2. Operating Voltage Range: 85-125 VAC 185-245 VAC

1-3. Starting Voltage : 85 VAC 185 VAC

1-4. Rated Speed : $2700/3100 \text{ RPM} \pm 10\% 2700/3100 \text{ RPM} \pm 10\%$

1-5. Air Delivery : 95/115 CFM 95/115 CFM

1-6. Static Pressure : 0.33/0.38 Inch-H₂O 0.33/0.38 Inch-H₂O

1-7. Rated Current : 0.27/0.24 AMP 0.13/0.12 AMP

1-8. Input Power : 21.5/19 WATTS 19.5/19 WATTS

1-9. Noise Level : 44/49 dB(A) 44/49 dB(A)

1-10. Direction of Rotation : Counter-clockwise viewed from front of fan blade

1-11. Operating Temperature : -10 to +70 deg. C

1-12. Storage Temperature : -40 to +70 deg. C

1-13. Bearing System : Lubricated sleeve bearing system

1-14. Weight : 550g

1-15. Safety : UL/CUR/TUV/CE/UKCA Approvals

1-16. Protection : □Automatic Restart Capability

Note: In a situation where the fan is locked by an external force while the electricity is on, the current would be limited to certain value. The fan will automatically restart when the locked rotor condition is released.

□Polarity Protection

建準電機工業股份有限公司	SPEC. NO.	A12003740G-00	REVISION DATE	05.30.2022
SUNONWEALTH ELECTRIC	ISSUE DATE	05.10.2005	EDITION	7
MACHINE INDUSTRY CO., LTD	PAGE	3 OF 9		

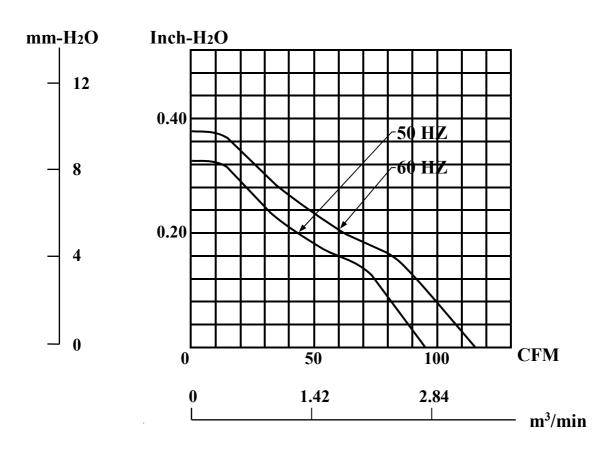


MODEL: SF1212AD

P/N: SL.GN

PERFORMANCE CURVES

STATIC PRESSURE



建準電機工業股份有限公司	SPEC. NO.	A12003740G-00	REVISION DATE	05.30.2022
SUNONWEALTH ELECTRIC	ISSUE DATE	05.10.2005	EDITION	7
MACHINE INDUSTRY CO., LTD	PAGE	4 OF 9		



MATERIAL

2. Material

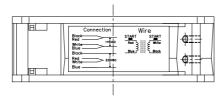
2-1. Frame : DIE-CAST ALUMINUM

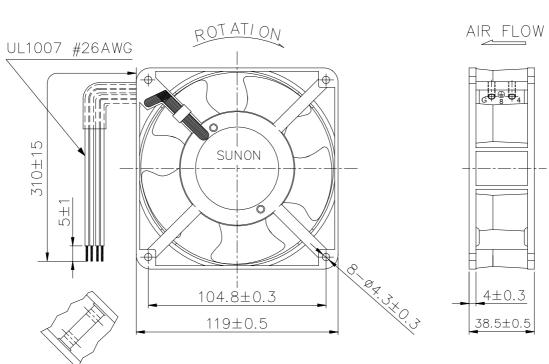
2-2. Impeller : Thermoplastic PBT of UL 94V-0

2-3. Lead Wire : UL1007, 26 awg

RED, BLACK, BLUE, WHITE

DIMENSIONS





1. Air Flow Direction: Toward label side.

2. Best Mounting Direction: Any orientation.

UNIT: mm

建準電機工業股份有限公司	SPEC. NO.	A12003740G-00	REVISION DATE	05.30.2022
SUNONWEALTH ELECTRIC	ISSUE DATE	05.10.2005	EDITION	7
MACHINE INDUSTRY CO., LTD.	P A G E	5 OF 9		



Notes

I .SAFETY

- 1. DO NOT use or operate this fan in excess of the limitations set forth in this specification. SUNON is not responsible for the non-performance of this fan and/or any damages resulting from its use, if it is not used or operated in accordance with the specifications.
- 2. SUNON recommends adding a protection circuit to the product or application in which this fan is installed, such as a thermo-fuse, or current-fuse or thermo-protector. The failure to use such a device may result in smoke, fire, electric shock by insulation degradation in cases of motor lock, motor lead short circuit, overload, or over voltage, and/or other failure.
- 3. SUNON recommends installing a protection device to the product or application in which this fan is installed if there is a possibility of reverse-connection between VDC (+) and GND (-). The failure to install such a device may result in smoke, fire, and/or destruction, although these conditions may not manifest immediately.
- 4. This fan must be installed and used in compliance with all applicable safety standards and regulations.
- 5. Use proper care when handling and/or installing this fan. Improper handling or installation of this fan may cause damage that could result in unsafe conditions.
- 6. Use proper care during installation and/or wiring. Failure to use proper care may cause damage to certain components of the fan including, but not limited to, the coil and lead wires, which could result in smoke and/or fire.
- 7. DO NOT use power or ground PWM to control the fan speed. If the fan speed needs to be adjusted, please contact SUNON to customize the product design for your application.
- 8. For critical or extreme environments, including non stop operation, please contact SUNON and we will gladly provide assistance with your product selection to ensure an appropriate cooling product for your application.

建準電機工業股份有限公司	SPEC. NO.	A12003740G-00	REVISION DATE	05.30.2022
SUNONWEALTH ELECTRIC	ISSUE DATE	05.10.2005	EDITION	7
MACHINE INDUSTRY CO., LTD.	PAGE	6 OF 9		



Notes

II. SPECIFICATION MODIFICATION

- 1. SUNON offers engineering assistance on fan installation and cooling system design.
- 2. All changes, modifications and/or revisions to the specifications, if any, are incorporated in the attached specifications.
- 3. No changes, modifications and/or revisions to these specifications are effective absent agreement, by both SUNON and the customer, in writing.
- 4. This fan will be shipped in accordance with the attached specification unless SUNON and the customer have agreed otherwise, in writing, as specified in Paragraph 3, above.

III. OTHER

- 1. When building your device, please examine thoroughly any variation of EMC, temperature rise, life data, quality, etc. of this product by shock/drop/vibration testing, etc. If there are any problems or accidents in connection with this product, it should be mutually discussed and examined.
- 2. Use proper care when handling this fan. Components such as fan holders or bearings may be damaged, if touched with fingers or other objects. Additionally, static electricity (ESD) may damage the internal circuits of the fan.
- 3. DO NOT operate this fan in proximity to hazardous materials such as organic silicon, cyanogens, formalin, phenol, or corrosive gas environments including, but not limited to, H2S, SO2, NO2, or Cl2.
- 4. SUNON recommends that you protect this fan from exposure to outside elements such as dust, condensation, humidity or insects. Exposure of this fan to outside elements such as dust, condensation, humidity or insects may affect its performance and may cause safety hazards. SUNON does not warrant against damage to the product caused by outside elements.

Re: The term can be excluded, if the fan has been with IP design and meets customer's IP requirement.

建準電機工業股份有限公司	SPEC. NO.	A12003740G-00	REVISION DATE	05.30.2022
SUNONWEALTH ELECTRIC	ISSUE DATE	05.10.2005	EDITION	7
MACHINE INDUSTRY CO., LTD.	PAGE	7 OF 9		



Notes

- 5. This fan must be installed properly and securely. Improper mounting may cause harsh resonance, vibration, and noise.
- 6. Fan guards may prevent injury during handling or installation of the fan and are available for sale with this fan.
- 7. Unless otherwise noted, all testing of this fan is conducted at 25°C ambient temperature and sixty-five percent (65%) relative humidity.
- 8. DO NOT store this fan in an environment with high humidity. This fan must be stored in accordance with the attached specifications regarding storage temperature. If this fan is stored for more than 6 months, SUNON recommends functional testing before using.
- 9. SUNON reserves the right to use components from multiple sources at its discretion. The use of components from other sources will not affect the specifications as described herein.
- 10. The "Life Expectancy" of this fan has not been evaluated for use in combination with any end application. Therefore, the Life Expectancy Test Reports (L10 and MTTF Report) that relate to this fan are only for reference.

IV. WARRANTY

This fan is warranted against all defects which are proved to be fault in our workmanship and material for one year from the date of our delivery. The sole responsibility under the warranty shall be limited to the repair of the fan or the replacement thereof, at SUNON's sole discretion. SUNON will not be responsible for the failures of its fans due to improper handing, misuse or the failure to follow specifications or instructions for use. In the event of warranty claim, the customer shall immediately notify SUNON for verification. SUNON will not be responsible for any consequential damage to the customer's equipment as a result of any fans proven to be defective.

建準電機工業股份有限公司	SPEC. NO.	A12003740G-00	REVISION DATE	05.30.2022
SUNONWEALTH ELECTRIC	ISSUE DATE	05.10.2005	EDITION	7
MACHINE INDUSTRY CO., LTD.	PAGE	8 OF 9		



Declaration of RoHS

Control declaration of environment- related substances/ materials

1. In accordance with the Restriction of Hazardous Substances (RoHS) Directive 2011/65/EU, SUNON product have complied with law and discipline not to employ the forbidden substances, and restrict the allowable concentration of some limited substances deliberately in our components.

No	Substance Substance				
1	CFCs & HCFCs (ozone depleti	ng substances)	Forbidden		
2	Chlorinated Organic Solvent				
		Plastic (Frame, Impeller, wire harness, etc.)	<100ppm		
		Solder	<1000ppm		
3	Lead and its compounds	Steel alloy	<3500ppm		
		Aluminium alloy	<4000ppm		
		Copper alloy	<4wt%		
	Solder		<20ppm		
4 Cadmium a	Cadmium and its compounds	Parts composed of metals containing zinc	<100ppm		
7	Caumum and its compounds	(e.g. brass, zinc for die casting)	тооррш		
		Plastic	<5ppm Forbidden		
5	5 PBBs and PBDEs				
6	6 PCB and PCT				
7	7 CP, Short-chain Chlorinated paraffins C10-13, Cl ≥48 wt%				
8	8 Mirex				
9	PCN				
10	Hexavalent Chromium compou	ınds	<100ppm		
11	Mercury and its compounds		Forbidden		
12	Asbestos		Forbidden		
13	Organic Tin compounds		Forbidden		
14	Azo compounds		Forbidden		
15	TBBP-A in external case plastic	c parts of products (PCB is exempted)	<1000ppm		
16	6 Nickel in external case parts, which are likely to result in prolonged skin exposure				
17	17 Hexabromocyclododecane (HBCDD)				
18	Di-butyl Phthalate (DBP)		<1000ppm		
19	9 Benzyl butyl Phthalate (BBP)				
20	Di-ethylhexyl Phthalate (DEHF	P)	<1000ppm		
21	Di-isobutyl Phthalate (DIBP)		<1000ppm		

建準電機工業股份有限公司	SPEC. NO.	A12003740G-00	REVISION DATE	05.30.2022
SUNONWEALTH ELECTRIC	ISSUE DATE	05.10.2005	EDITION	7
MACHINE INDUSTRY CO., LTD.	PAGE	9 OF 9		